

We acknowledge US National Science Foundation support through Award #759960 – "Indicators of Technological Emergence" to Search Technology, Inc., and Georgia Tech. The findings and observations contained in this paper are those of the authors and do not necessarily reflect the views of the National Science Foundation.

# Profile of States of USA:NanotechnologyResearch Emergence

Alan Porter, Mark Markley, Nils Newman & Ric Snead Search Technology, Inc.

aporter@searchtech.com 404-384-6295



Empowering analysts for over 20 years

TheVantagePoint.com

- 1. Introduction to Tech Emergence Indicators
- 2. Gauging States' cutting edge nanotechnology research

# Part 1. The Tech Emergence Indicators (TEI)

- Aim -- practical indicators that discern
   *cutting edge* R&D development, *within a tech domain* Could present together with other R&D measures that
  - distinguish frontier R&D activity

> Heritage

- IARPA FUSE (U.S. Intelligence Advanced Research Projects Activity, Foresight & Understanding from Scientific Exposition) Program promoted emergence indicators development (2010~14)
- Solution Science of Science: Discovery, Communication, and Impact (SoS:DCI), formerly SciSIP, 3 awards to Search Technology and Georgia Tech Program in Science, Technology & Innovation Policy(STIP)
- Current TEI project also supported by NSF National Center for Science and Engineering Statistics

## **TEI Criteria**

Drawing on IARPA FUSE & Rotolo et al., What is an emerging technology? (2015)

- ✤ 4+1 attributes as **thresholds**:
- ➤ Term Novelty
- Term Persistence
- Term Growth
- Research Community
- +Scope (specificity to technology field of interest)
- Accelerating Trends -- Primary Tier: Calculation of "EScores" for each candidate term
- Our formulation 3 base + 7 active = 10 periods (e.g., years) of data
- $\succ \sum((2 * Active), Recent, Slope)$



# **TEI: 2 Tiers**


#### > Primary Tier –

Distinguish **terms** (and/or consolidate into **topics**) that evidence **recent**, **accelerating R&D attention** 

#### Secondary Tier –

Aggregate emergent terms per abstract records to distinguish players most actively researching such cutting-edge topics

["players" can be countries, organizations, or authors – or, for NCSES, U.S. states]



# How We Generate Tech Emergence Indicators (TEI)

Distinguish topics growing rapidly in usage in a target domain - [U.S. Patent 10,803,124]

- 1. Specify the Science or Technology domain & suitable database source (e.g., Web of Science)
- 2. Search & retrieve abstract records
- 3. Select topical fields (e.g., Title & Abstract Natural Language Processing phrases)
- 4. Refine terms
- 5. Generate emergence scores (**EScores**) for terms
- 6. Generate EScores for players, based on use of those terms in their authored paper titles & abstracts (e.g., **states**)

#### Calculating Emergence Scores (Porter et al., TF&SC, 2018; Carley et al., Scientometrics, 2018)

Calculate Emergence	- 0	
Calculate Emergence		
Choose Terms field:		
Abstract (NLP) (Phrases) NLP Refined		*
Choose Year field:		
Year Published		~
□ Ignore latest year of data set? (in case of partial year) Optional: Choose Organization field:		
Organization Names (Clean)		`
Choose Person field:		
Authors (Full Name) (Clean)		,
Choose Location field:		
State		1
Choose Title field:		
Title		,
Automatically Generate Emergence Scatter Plot?		
More Options     Run General Cleanup on Terms Field? Remove stopwords from Terms Field. Choose Stopwords File:		
Select Thesaurus File		
Use Keyword List? Reset Use Fuzzy Match?		
et Emergence Criteria		
Organization must have at least 70 % of records and 8 total records with emergent term.		
Person must have at least 90 % of records and 3 total records with emergent term.		
Country must have at least 45 % of records and 10 total records with emergent term.		
Group Top 10 Organization, Person, Country instead?		
Calculate Emergence based on: <ul> <li>Percentage</li> <li>Absolute Record Count</li> <li>Create Scores</li> </ul>		
erm must have at least:		
7 Total Records		
3 Years with at least 1 record		
Ratio of Records in Recent Years to Baseline Years Records 2 :1		
Remove items occurring in more than 15 % of Baseline years records		
Number of Baseline Years to use in dataset 3		

# **Calculating Players' TEI Scores (Secondary Tier)**

#### Total Emergence Indicator =

Sum [SQRT (Emergent term score) X # of records authored by that player containing the term] \*\* only count terms scoring >1.77 \*\* reflects overall R&D effort addressing cutting edge terms (topics) in the domain by that player

- [optional alternative] Normalized Emergence Indicator = Total divided by the SQRT (# of records by that player)
   \*\* gets at intensity of cutting edge R&D effort in domain [i.e., relative emphasis on frontier terms (topics)]
- [See Porter et al. (2018) and Carley et al. (2018) in References]

Using Web of Science Core Collection

[standard web access, although Georgia Tech has now licensed full XML access]

> Complex Boolean search refined over the years – most recently:

Wang, Z., Porter, A.L., Kwon, S., Youtie, J., Shapira, P., Carley, S.F., and Liu, X. (2019), Updating a search strategy to track emerging nanotechnologies, *Journal of Nanoparticle Research* 21: article #199; <u>doi.org/10.1007/s11051-019-4627-x</u>.

> Yielding 2.2 million records for Years 1991-2019

#### **Step 1: Refine the Nano Data**

Extract the U.S. authored (or co-authored) nano records through 2017

[our more recent data are not consistent without extensive rework]

- Use VantagePoint text analysis software to generate Natural Language Processing (NLP) noun phrases from the abstracts to get at topics addressed
  - Alternatively, one could combine with title NLP phrases and (usually not) keywords

## **Step 2: Refine the Nano Data**

- Run VantagePoint's "RefineNLP" process to refine terms
  - Optionally remove or keep words from user's selected keywords file
  - Remove spurious XML encoding
  - Simplify Chemical Compounds
  - Remove general stopwords
  - Remove common scientific and academic stopwords
  - Run conservative stemming
- Generate suitable fields for US authors, US author organizations, author states
- Consolidate name variations for authors and author affiliations using fuzzy matching with rulesets
- Create sub-datasets for each of the 10-year periods calculation of Escore for a given year requires 10 periods of data

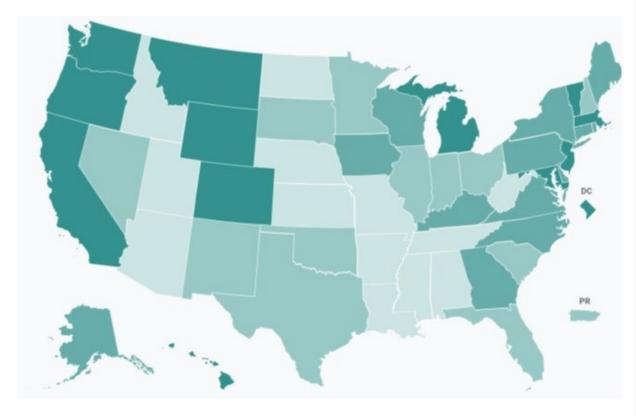
#### **Calculate the Nano TEI's**

# Run the Escoring process (in VantagePoint) Select a 10-year period

- Export Emergent Terms & scores to Excel
- Export State Emergence scores to Excel
  - ✤ As Data Table for NCSES 'sandbox' to generate desired outputs
  - Emergent terms with EScores available if want to profile domain (like the military technology study)
  - State Emergence scores available for each time period

#### States' Nanotechnology Research

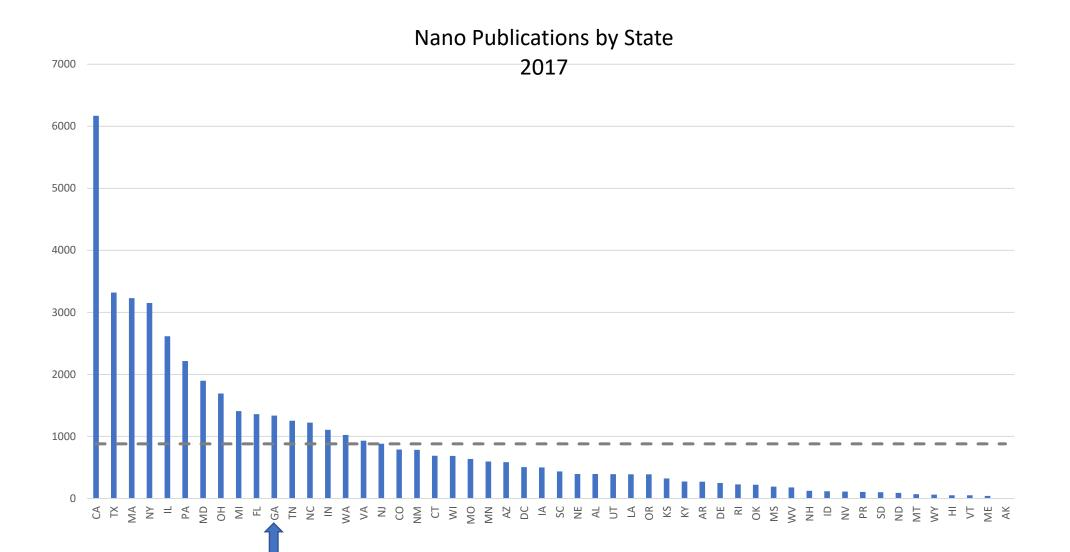
- Extract and refine 404,706 U.S. nanotechnology research publications from Web of Science
- Profile States' nanotechnology research
- Distinguish their Cutting-Edge (i.e., Emergent) nanotechnology research publication
- [Future] Compare with other data by State – e.g., National Nanotechnology Initiative Funding



#### Selected States' Nano Research Papers & Emergence

2015			2016			2017		
Records	State	Emergence	Records	State	Emergence	Records	State	Emergence
21075	ТХ	78.2	23041	ТΧ	80.7	24887	ТХ	52.1
44283	CA	73	46899	CA	73.8	49290	CA	50.7
22532	NY	64.4	24071	NY	64.9	25411	NY	36.2
21151	MA	57.9	23031	MA	56.3	17607	PA	34
17241	IL	46.4	16646	PA	48.4	19603	IL	33.8
15578	PA	45.8	18393	IL	47.4	<mark>10108</mark>	<mark>GA</mark>	<mark>33.8</mark>
<mark>8733</mark>	<mark>GA</mark>	<mark>45.6</mark>	<mark>9531</mark>	<mark>GA</mark>	<mark>45.9</mark>	24704	MA	31.6

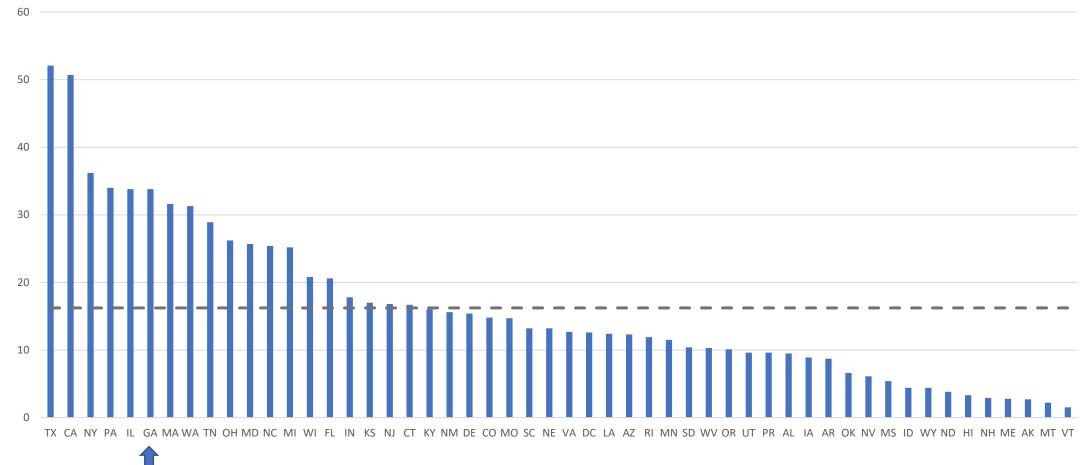
#### **State Level Nano Publishing**



#### **State Level Nano Research Emergence Scores**



2017



# Policy Applications: State Case

- > TEI offers an important complementary metric.
- For nanotechnology funding policy, knowing State cutting-edge (emergent) R&D performance -- and rate of change -- complements knowing State nano R&D publication
- Other metrics would further enrich the bases for policy decisions e.g., patent emergence scores; State funding through the National Nanotechnology Initiative
- Would be suitable to apply to many S&T domains e.g., U.S. Critical & Emerging Technologies, such as hypersonics or quantum information technologies.
- Could inform choices re: fairness to boost cutting-edge R&D to compete with foreign efforts. Or, boost weaker States.

# **TEI References** [with cite counts in Web of Science as of 7/17/2022]

- Porter, A.L., Garner, J., Carley, S.F., and Newman, N.C. (2018), Emergence scoring to identify frontier R&D topics and key players, *Technological Forecasting and Social Change*; <u>https://doi.org/10.1016/j.techfore.2018.04.016</u> [30 cites]
- Carley, S.F., Newman, N.C., Porter, A.L., and Garner, J. (2018). An indicator of technical emergence, Scientometrics, 115 (1), 35-49; <u>http://link.springer.com/article/10.1007/s11192-018-2654-5</u> [33 cites]
- Kwon, S., Liu, X., Porter, A., & Youtie, J. (online, 2019), Research addressing emerging technological ideas has greater scientific Impact), *Research Policy*, 48 (9); https://www.sciencedirect.com/science/article/pii/S0048733319301544 [15 cites]
- Rotolo, D., Hicks, D., and Martin, B. (2015), What Is an Emerging Technology?" Research Policy 44: 1827–43; <u>https://doi.org/10.1016/j.respol.2015.06.006</u>. [293 cites]
- Li, M.N., Porter, A.L., and Suominen, A. (2018), Insights into relationships between disruptive technology/innovation and emerging technology: A bibliometric perspective, *Technological Forecasting and Social Change* 129, 285-296. [56 cites]
- Zhang, Y., Huang, Y., Chiavetta, D., and Porter, A. 2021, Tech mining for engineering management: An introduction, *IEEE Transactions on Engineering Management* 68 (5), 1211-1213; DOI: 10.1109/TEM.2021.3061862. [17 papers special section]
- Schmid, J. (2022), Technological emergence and military technology innovation, *Defence and Peace Economics*; DOI: 10.1080/10242694.2022.2076339.

# Appendix

#### Nano Data

State level data possibilities

#### Data table (partial) for NCSES Template

State	2008	2009	2010	2011
Average	47.9	54.2	38.6	35.4
АК	10.3	14.1	11.8	6.4
AL	45.4	48.2	29.8	24.2
AR	38	47.8	38.4	35.1
AZ	40.4	47.7	33.8	29.1
СА	135.3	149.8	106.7	103.1
СО	32.9	42.1	28	25.4
СТ	32.4	41.2	29.6	28.9
DC	47.3	47.4	32.1	31.1
DE	45.7	48.6	29.2	19.8
FL	72.1	79.5	56.1	52
GA	80.7	86.2	59.2	53.8

## Part 3. Potential -- Explore NCSES Interests re: TEI

- TEI offers an indicator to measure players (e.g., states) engagement of cutting edge research within a target technology domain
- How might this enrich NCSES critical technology reports?

#### Pilot?

- Pick technology (e.g., Synthetic Biology)
- Search (e.g., in WoS or Scopus)
- Generate TEI outputs
- Explore ways to incorporate in technology reports

#### Additional ideas

- Profile states across all Web of Science publications to determine primary emerging tech at the state level?
- Profile citations received & emergence over time periods?